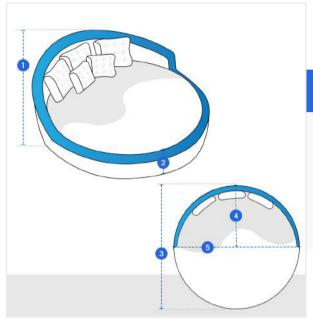


## **How to Measure Outdoor Daybed Covers - Design 1**

## **Measurement Instruction**

- Give exact measurement from edge to edge.
- ✓ We add 1" to 2" leeway on the given width/depth for easy pull-in and pull-out.
- ✓ The height dimensions will remain same as provided by you.



## **Measurement (Inches)**

1. Back Height

2. Front Height

3. Total Depth

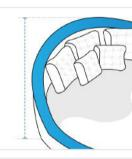
5. Diameter


Curve

4. Depth of

1. Back Height:

Back Height of the Outdoor Daybed



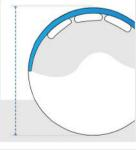




Front Height of the Outdoor Daybed

3. Total Depth:

Total Depth of the Outdoor Daybed



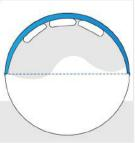


4. Depth of Curve:

Depth of Curve of the Outdoor Daybed

5. Diameter:

Diameter of the Outdoor Daybed



We encourage you to upload the image of the article you need the cover for - this helps our team ensure covers are designed keeping your requirements in mind.