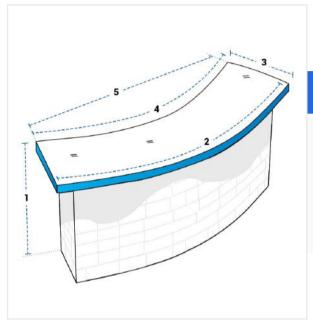


How to Measure Outdoor Bar Island Covers - Design 5

Measurement Instruction

- Give exact measurement from edge to edge.
- ✓ We add 1" to 2" leeway on the given width/depth for easy pull-in and pull-out.
- ✓ The height dimensions will remain same as provided by you.



Measurement (Inches)

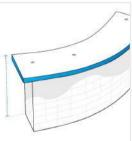
- 1. Height
- 2. Front Curve


- 3. Depth
- 4. Back Curve
- 5. Width



1. Height:

Height of the Outdoor Bar Island






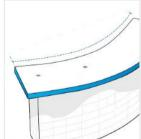
2. Front Curve:

Front Curve of the Outdoor Bar Island

3. Depth:

Depth of the Outdoor Bar Island





4. Back Curve:

Back Curve of the Outdoor Bar Island

5. Width:

Width of the Outdoor Bar Island



We encourage you to upload the image of the article you need the cover for - this helps our team ensure covers are designed keeping your requirements in mind.