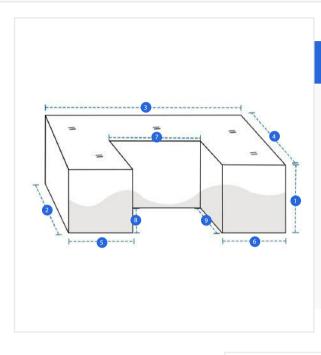


# **How to Measure Custom Covers - Design 4**

# **Measurement Instruction**

- Give exact measurement from edge to edge.
- ✓ The height dimensions will remain same as provided by you.
- → "We add upto 2" leeway on the given width/depth for easy pull-in and pull-out."



# **Measurement (Inches)**

1. Height

3. Back Width

5. Front Width

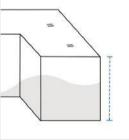
(Left)

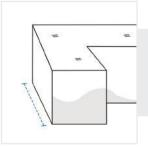
- 2. Left Width
- 4. Right Width
- - 6. Front Width
    - (Right)
- 7. Middle Width
- 8. Middle Width (Left)

- 9. Middle Width (Right)

### 1. Height:

Height of the Product





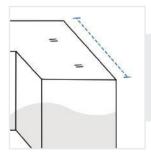
# 2. Left Width:

Left Width from front to back of the Product

#### 3. Back Width:

Back Width of the Product





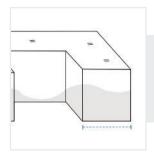
#### 4. Right Width:

Right Width from front to back of the Product

#### 5. Front Width (Left):

Front Width (Left) of the Product





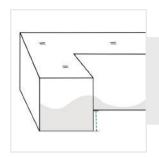
# 6. Front Width (Right):

Front Width (Right) of the Product



#### 7. Middle Width:

Middle Width of the Product



# 8. Middle Width (Left):

Middle Width (Left) of the Product

# 9. Middle Width (Right):

Middle Width (Right) of the Product

