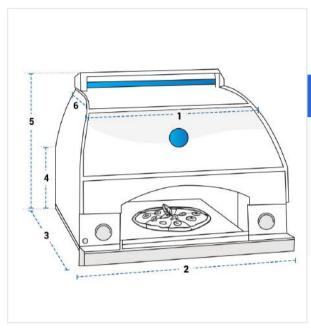


How to Measure Outdoor Pizza Oven Covers - Design 2

Measurement Instruction

- ✓ Give exact measurement from edge to edge.
- ✓ We add 1" to 2" leeway on the given width/depth for easy pull-in and pull-out.
- ✓ The height dimensions will remain same as provided by you.



Measurement (Inches)

- 1. Top Width
- 2. Bottom Width

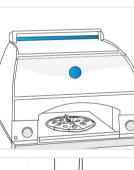
3. Bottom Depth

- 4
 - 4. Height #1

- 5. Back Height
- 6. Top Depth

1. Top Width:

Top Width of the Outdoor Pizza Oven



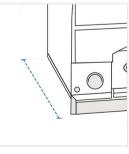


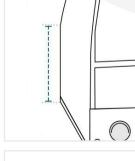
2. Bottom Width:

Bottom Width of the Outdoor Pizza Oven

3. Bottom Depth:

Bottom Depth of the Outdoor Pizza Oven

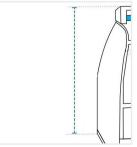


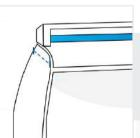




5. Back Height:

Back Height of the Outdoor Pizza Oven





6. Total Depth:

Total depth of the Outdoor Pizza Oven

We encourage you to upload the image of the article you need the cover for - this helps our team ensure covers are designed keeping your requirements in mind.